Winchester Community Unit School District #1

Planning Presentation



Sign In & Questions



Welcome to Session #4

 Please sign in using one of the sign-in sheets on the tables located in the Corridor.

 Additionally, questions can be submitted using the paper copies also provided on the tables located in the Corridor.

Calendar of Sessions To-Date



- Session #1 Wednesday, April 3rd
- Session #2 Wednesday, April 10th
- Session #3 Wednesday, April 24th
- Session #4 Monday, May 6th

All times have been from 6:30 – 8pm

Agenda



1

Our Journey 2

Project Options 3

Location

Building Committee Plan Group



- Board committee consisting of three (3) board members.
- Superintendent of Schools
- Architect Graham & Hyde

Recap from Previous Meetings



- 1. History of School District
- 2. Committee Focus

- 3. Options Considered
- 4. Recap of Data

History of School District





Kindergarten & Vocational

Committee Focus



- 1. Safety & Security for students and staff
- 2. Compliance with Americans with Disabilities Act (ADA)
- 3. Physical environment of our schools
- 4. Learning environment of our schools

Options Considered



Option 1 Construction of New Building

Option 2 Major Renovations with Additions

Option 3 Basic Remodel

Option 1 New Building



- Approximately 70,000 sf
- New Secure Entrance
- New Attached 1,200 Seat Gym
- New Attached Vocational Area
- New Attached Commons/Cafeteria
- New Auditorium for 300

Estimated Costs: \$36 million Financed over 30 years

Option 2 Major Renovations



- Approximately 90,000 sf
- New Secure Entrance
- New Attached 1,200 Seat Gym
- New Attached Vocational Area
- New Attached Commons/Cafeteria
- Temporary Classrooms During Construction

Estimated Costs: \$32 million Financed over 30 years

Option 3 Basic Remodel



- Remodel Existing Building with Basic Health, Life, and Safety Needs
- Asbestos Removal
- Address ADA with Elevator
- New Fire Alarms
- New HVAC System
- Remodeled Locker Rooms and Locker Restrooms

Estimated Costs: \$10 million Financed over 30 years

Cost to Taxpayers



• On a home with fair market value of \$100,000 . . .

 The estimated tax increase would be ~\$1,000 per year.

Tax Changes



Land	3,690
Building	47,926
	51,616
State Factor	0.98520
	50,852
Farm Land	0
Farm Building	0
State Equalized Value	50,852

Fair Market Value (non-farmland)

Owner Occupied		6,000

154,863

Township	14-12		333	Bill #	2988
Tax Code	07	Use Code	0040	Acres	0.000
Section/Lat	0	Legal Twp	14N	Range	12W
Legal Description				•	

	Parcel #

Taxing Body	Prior Rate	Prior Amount	Current Rate	Current Amount
Scott County	0.74012	319.98	0.79319	355.75
Social Security, Imrf	0.09777	42.27	0.02483	11.14
Winchester C. U. #1	3.60516	1,558.62	3.52905	1,582.85
Social Security, Imrf	0.27314	118.09	0.26656	119.56
Lincoln Land #526	0.48911	211.46	0.47603	213.51
Social Security	0.00803	3.47	0.00751	3.37
Winchester	0.89398	386.49	0.87000	390.22
Library	0.15000	64.85	0.14323	64.24
Social Security, Imrf	0.75912	328.19	0.79412	356.17
Ambulance Service Area	0.00000	0.00	0.34379	154.20
Scott County Nursing Home	0.00000	0.00	0.10000	44.85
	,			
Total Real Estate Taxes	7.01643	3,033.42	7.34831	3,295.86

Tax Changes



Owner Occupied	6,000
Net Taxable Value	44,852

 $$44,852 \times $3 = $134,556$

\$134,556 / 100 =

\$1,345.56 Increase

https://propertytaxonline.org/

Bond Calculations

ASSUMPTIONS

- 4% EAV growth
- No exemptions listed



Total Debt EAV		B&I Tax Rate		Home Fair Market Value		Net Taxable Value		Tax Increase		
\$	2,262,000	\$ 74,000,000	\$	3.0568	\$	100,000	\$	33,333	\$	1,019
\$	2,262,000	\$ 76,960,000	\$	2.9392	\$	104,000	\$	34,667	\$	1,019
\$	2,262,000	\$ 80,038,400	\$	2.8261	\$	108,160	\$	36,053	\$	1,019
\$	2,262,000	\$ 83,239,936	\$	2.7174	\$	112,486	\$	37,495	\$	1,019
\$	2,262,000	\$ 86,569,533	\$	2.6129	\$	116,986	\$	38,995	\$	1,019
\$	2,262,000	\$ 90,032,315	\$	2.5124	\$	121,665	\$	40,555	\$	1,019
\$	2,262,000	\$ 93,633,607	\$	2.4158	\$	126,532	\$	42,177	\$	1,019
\$	2,262,000	\$ 97,378,952	\$	2.3229	\$	131,593	\$	43,864	\$	1,019
\$	2,262,000	\$ 101,274,110	\$	2.2335	\$	136,857	\$	45,619	\$	1,019
\$	2,262,000	\$ 105,325,074	\$	2.1476	\$	142,331	\$	47,444	\$	1,019
\$	2,262,000	\$ 109,538,077	\$	2.0650	\$	148,024	\$	49,341	\$	1,019
\$	2,262,000	\$ 113,919,600	\$	1.9856	\$	153,945	\$	51,315	\$	1,019
\$	2,262,000	\$ 118,476,384	\$	1.9092	\$	160,103	\$	53,368	\$	1,019
\$	2,262,000	\$ 123,215,440	\$	1.8358	\$	166,507	\$	55,502	\$	1,019
\$	2,262,000	\$ 128,144,057	\$	1.7652	\$	173,168	\$	57,723	\$	1,019
\$	2,262,000	\$ 133,269,819	\$	1.6973	\$	180,094	\$	60,031	\$	1,019

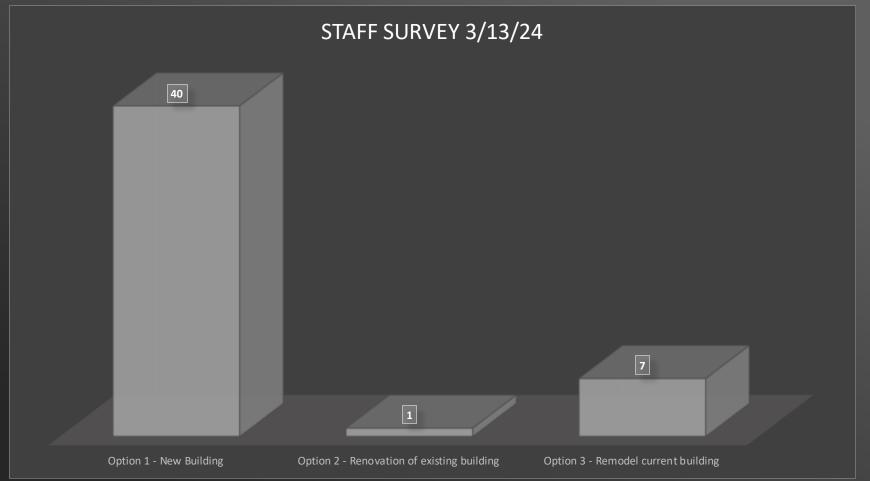
Current HLS Bond



- Original bond issued in 2017
- Purpose to renovate the WGS
- Amount \$4.72 million (\$7.0M in 2024 Costs)
- Current tax rate to pay bond = .42 cents

Survey - Staff







Survey - Community







Survey - Community

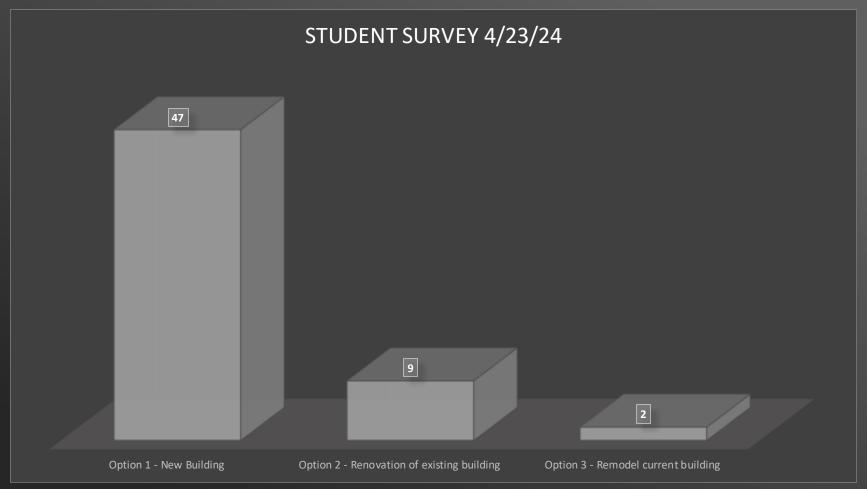






Survey - Student

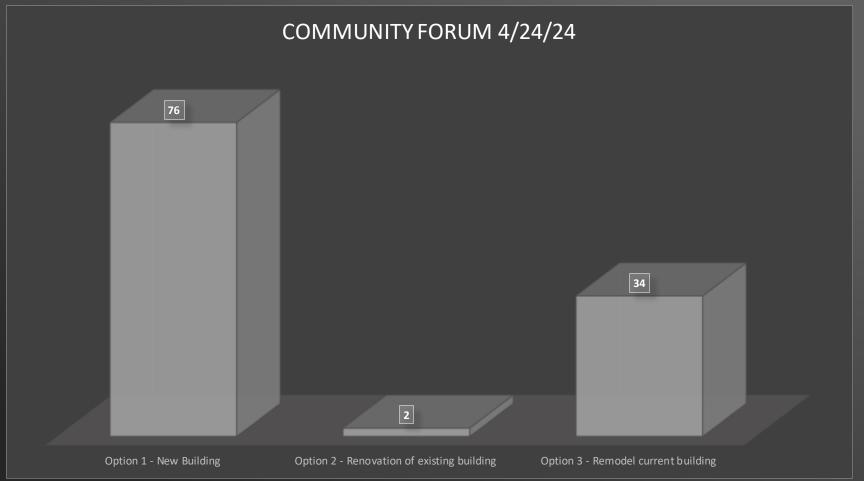






Survey - Community

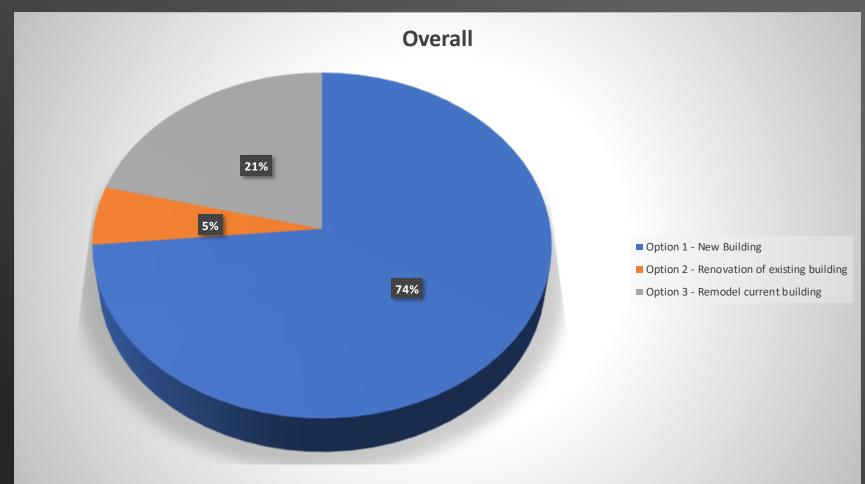






Survey - Overall

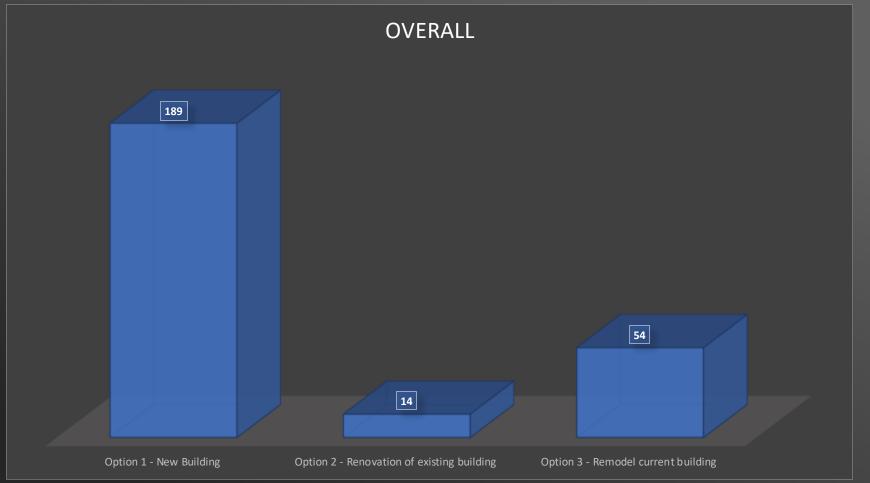






Survey - Overall







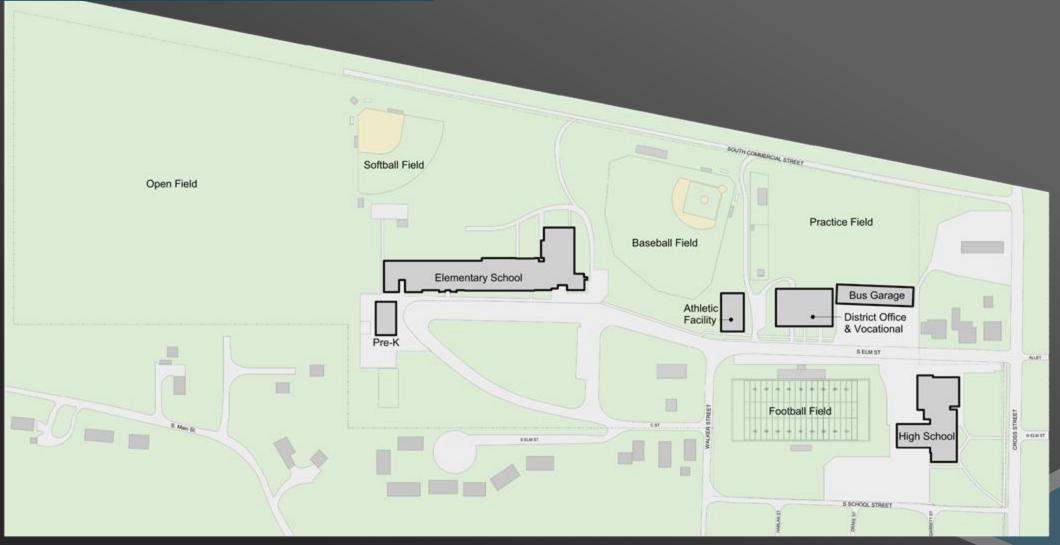


Goal for tonight's session

HELP CHOOSE A SITE LOCATION

Existing Conditions

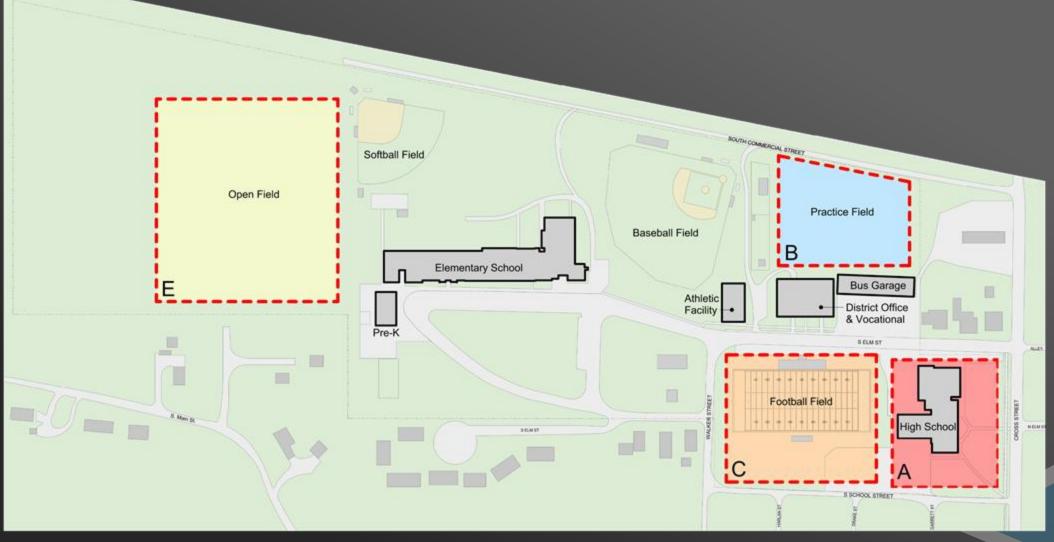






Site Locations A, B, C, and E







Option 1-Site Location A

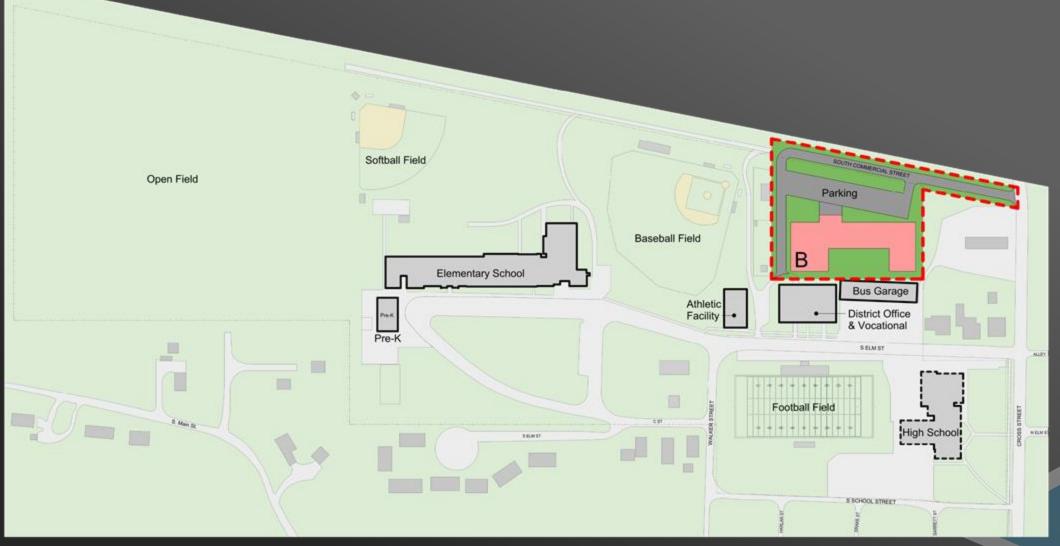






Option 1-Site Location B







Option 1-Site Location C

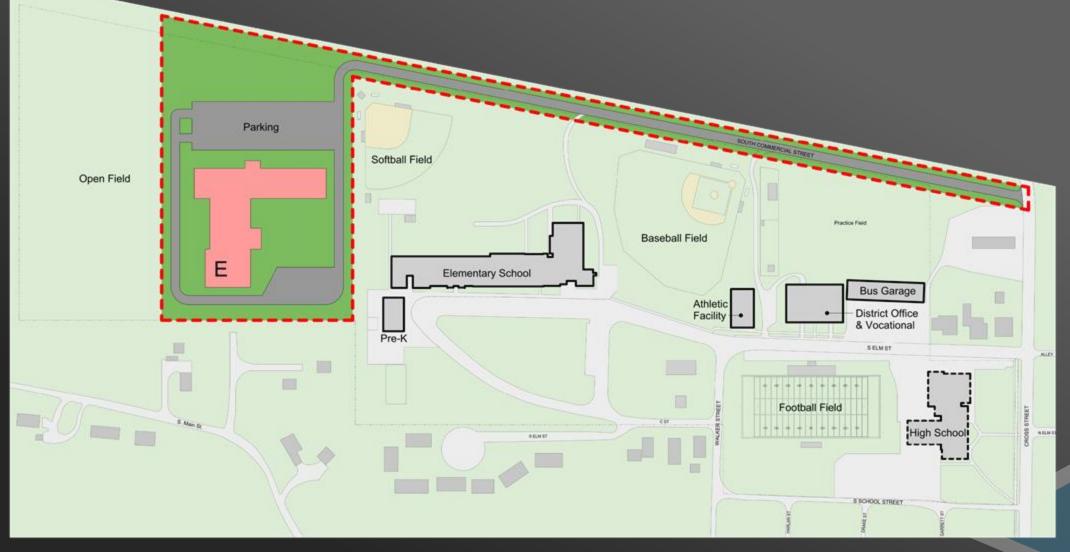






Option 1-Site Location E



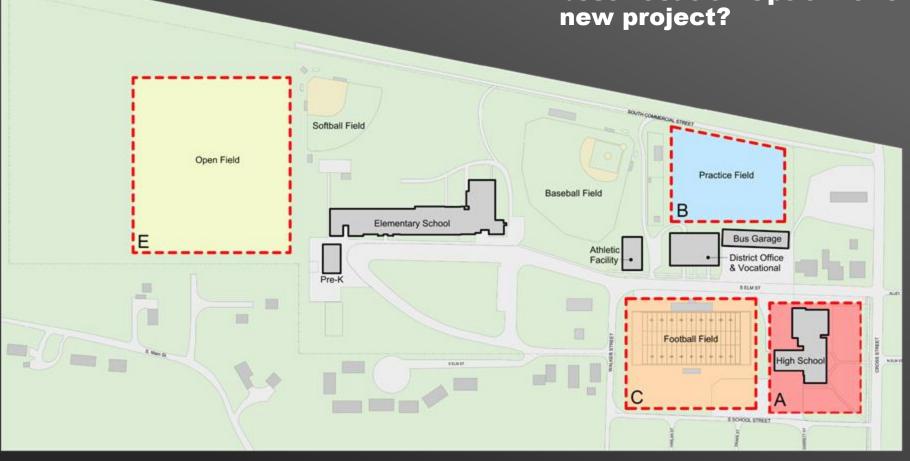


Activity Individual Choice

Instructions

1) Place your sticker on the Location you believe is the best Location Option for the new project?





Select your <u>INDIVIDUAL</u> choice from the Proposed Site Location Options (A, B, C, and E)

Next Steps



Website

www.Winchesterschools.net/BuildingProjectinformation

Facebook

www.facebook.com/winchesterschools

Thank you!